

#### **ADVANTAGES**

- high-quality mass colored concrete
- 17 structures: stone, wood or design motif
- 16 colors possible
- the panels can easily last 20 to 30 years
- weather-resistant
- adds character to your garder
- · possibility of a double-sided motif of your choice
- offers peace, privacy and security


#### **FINISH**

cover bar

straight finish

rounded finish

\* 16 RAL colours





### **ORIGIWALLS**

# A haven of peace and privacy for every garden

**ORIGIWALLS** concrete fences from BAJ-concrete are real eye-catchers. They combine sustainability with a handsome finish.

BAJ products ensure perfect fencing to suit every garden. Our known concrete fences consist of different motifs. You can find all possible finishes and colors in our collection.

In addition, you can combine BAJ fences with wooden screens. That provides a lot of additional opportunities.

Be inspired even more at www.baj.be

### **ORIGIWALLS**

# Decorative concrete panels in 17 structures and 16 colors

An extensive color palette and the choice between a **stone**, **wood or design motif** adds character to your garden


Our decorative concrete fences are available in various colors and designs from different stone structures to a wood motif embossed or a more modern look.

There are an infinite number of combinations and construction forms possible. In this way, everyone can design their own fence that fits best with their personality.

### **STONE**



**RUSTIQUE** 



**FIRENZE** 



**NORDIC** 



**MARSEILLE** 



**ROMAN** 



**MAXI STONE** 



**LINEA** 

# WOOD **DESIGN** WOODOX **MURANO** LUXO **WEAVE FLAT** RIO **ELEGANT BAMBOO**

X-LINE

**SOLIDE** 







### Rustique

This composition of fine layers stones ensures a sublime result. Finish the top of the fence with straight panels, curved panels or with a cover bar.















### Firenze

Simple, elegant and sleek: Firenze fits in every garden. Environment and fence comes beautiful together.














### Nordic

Nordic is a modern fence with a rough look, but a natural one look. In combination with the extensive color palette fits this robust fence perfect with any style.











### Marseille

Due to its large joints, Marseille fence is a dynamic combination of light and shadow. The depth and structure give the fence a unique look look with a southern touch.













### Roman

A concrete fence with a handsome stone texture, inspired by the look of a masonry wall.

The combination with different colors guarantees a surprising result.
















### **Maxi Stone**

The motif with large stones visually creates in front of an imposing wall. This fence is available in different colors, a must for every garden!













# Linea

A concrete fence with a handsome stone texture, inspired by the look of a masonry wall. The combination with different colors guarantees a surprising result.















# Woodox

Woodox is the flat version of the 'Solid' model (slanted shelves). A fence with a calm and natural wood look.













## Weave

A fence with a special, braided structure.

The braiding creates a fan of possibilities to make your fence unique to give appearance.















# **Elegant**

A model with decorative depth throughout the wood motif in relief. Work the top finish with a straight plate, a rounded plate or a cover bar.
















## Solide Solide

The Solide fence has panels with depth.

The relief of the 'slats' creates a handsome shadow play when the sun shines.













### DESIGN

### Murano

Murano is a playful model. The most heard remark? "You can keep looking at it." Who goes for Murano, choose a modern fence with a nice twist!













#### DESIGN


### Luxo

Luxo is the ideal solution for a garden with a sleek appearance. Comes in a modern setting the minimalist design of these panels comes out perfectly.













# Flat

With a flat fence you make a safe one choice for every garden. A flat fence timeless and suits every style.













## Rio Rio


A Rio fence combines a sleek look with a robust finish. Perfect for classic and modern gardens.











### Bamboo

Tightly defined and with a natural character: the 'nature design motif' Bamboo fits in every garden. Stand alone or as a decor for your plants, Bamboo is a feast for the eyes in every garden. The horizontal lines accentuate and visually enlarge the space in your garden.











## X-line

X-line from our design collection is playful, but looks sleek and modern. An ORIGIWALL for everyone who likes tight motifs. The repetitive, futuristic X-shaped motif makes your fence the eye-catcher of the neighborhood.









From two standard concrete colors are 16 different colors created after application of the resin in ral color.	RAL	RAL	RAL	RAL
	9010	7032	7021	7016
Thanks to the base color from the concrete, the finish color comes out perfectly.  The resin colors are based on RAL colours. So you can change the color of your fence and perfectly match it with the colors of your environment.	RAL	RAL	RAL	RAL
	7010	7039	7030	7003
	RAL	RAL	RAL	RAL
	1020	6013	6003	8016
Colors in this brochure may deviate from final result.  Ask for advice at your distribution point.	RAL	RAL	RAL	RAL
	8002	1019	7006	1014



### Try it yourselve: our online calculation tool

With our calculator on www.baj.be you can put together your own fence. The calculator does the rest. You get our suggested retail price\* for the base material of your fence.

\*recommended price = BAJ concrete recommended retail price excluding transport costs, installation and other costs specific to your chosen distribution point.

# Why choose for ORIGIWALLS?

Our products are not only colored on the surface, but are colored in the mass. In this way, the backside of the fence has the same base color as the front side.

#### SINGLE OR DOUBLE SIDED?

Our plates have a design on one side and are flat on the other side. Do you want a design on both sides? Place two plates with narrowed ends next to each other, in the same pole. In this way you can have both sides with a separate design and color. That's how you choose yourself the design, and your neighbor may have another design for his garden.

#### SPECIAL RESIN FINISH

Advantages:

- a protective layer through which the structure comes out even better
- always the same full color, both in dry and wet weather conditions,
- a water-repellent layer, so that moss develops less quickly.

Thanks to this treatment, the fence lasts easily 20 to 30 years.

#### **ORIGIWALLS ARE DURABLE**



At BAJ-Concrete we invest constantly in innovation and renewal. From concrete production, our services, ecology and well-being. We bring good, sustainable products on the market and want to keep it that way. That's why we're always looking for ways to improve them, too recycle and make our production process as 'ecofriendly' as possible.

**FINISH** 

# Foundation and grouting materials, wedges

At BAJ Concrete you will find the necessary foundation materials to make your fence firm fixed in the ground. You can order these products together with your ORIGIWALLS. In this way you will immediately have the necessary materials to fix the fence in the ground and to finish with jointing mortar.

Jointing mortar

Joint sealant







# Jointing tools for fast and simple precision work

Jointing tools EASYFAST and QUICKJOINT are easy to use for both professional and private jointers.

With these user-friendly jointing machines you can applicate the jointing mortar easily and quickly.

With this application, you don't need expensive silicone. The EASYFAST and QUICKJOINT deliver equivalent results with ordinary jointing mortar.





# Sprayer for accurate resin work

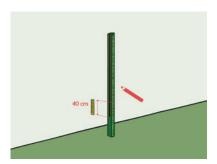
Wagner's sprayers are perfect for application of our special resins. The Wagner W100 is with its high quality properties the ideal choice for painting our concrete panels.

#### **WAGNER W100**

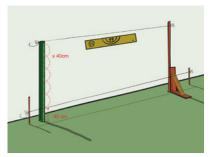
The compact fine spray system W100 is with its high atomization power specially developed for precise spraying with a perfect covering end result. And that in every situation and every working direction, also on horizontal surfaces and above head height.



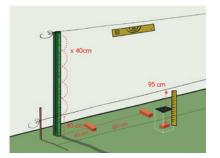




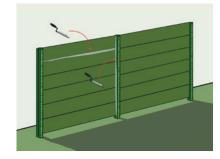
Step 1



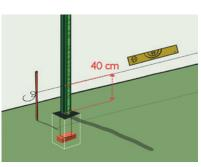
Step 3



Step 5



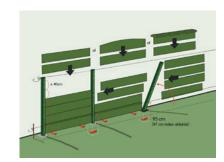
Step 7



Step 2



Step 4



Step 6



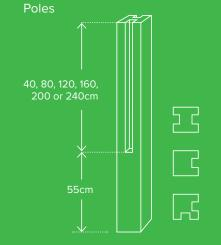
Step 8

# Guidelines for placing a concrete fence

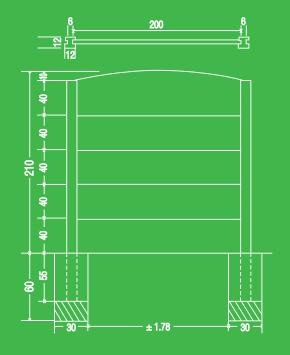
Any handy do-it-yourselfer can place our ORIGIWALLS. follow our guidelines and enjoy your new fence for years.

All placement guidelines, technical information and step-by-step plan:

### www.baj.be

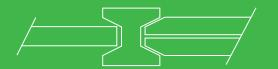


Dimensions



Single sided

Double sided



Example cover bar



### ORIGIWALLS is a product of BAJ CONCRETE

YOUR DISTRIBUTOR

